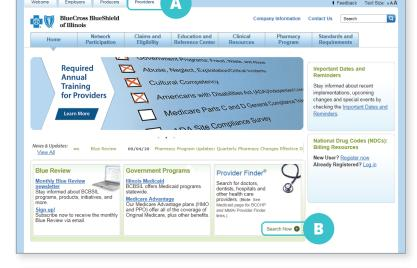


The Provider Finder tool is available on the Blue Cross and Blue Shield of Illinois (BCBSIL) website. Provider Finder improves search results so you and our members can easily find in-network physicians, specialists and other health care providers.

It's important for you to review **your information** for accuracy. Below is a step-by-step guide to help you navigate Provider Finder.

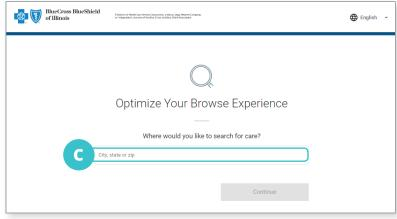
#### Where to Start

- A. Go to bcbsil.com/provider
- B. Select Search Now



### **Enter the Location into Provider Finder**

- C. Enter any of the following under Optimize Your Browse Experience:
  - City
  - State
  - ZIP Code



## **Complete at Least One of the Following**

- D. Select Category
- E. Enter Provider's Name or Specialty

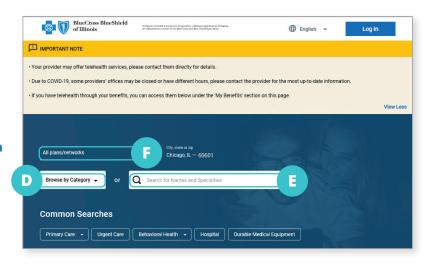
Check your own information for accuracy by entering your name. If you find discrepancies when checking your own information, submit a request to make the necessary changes. Visit the **Update Your Information** page under **Network Participation** for help.

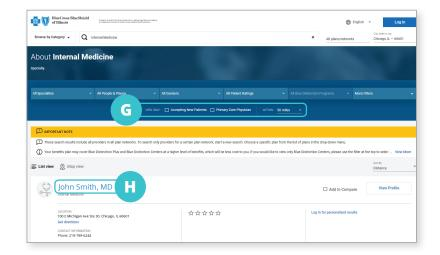
## Narrow Search (optional) to Show Only In-Network Providers for a Particular Plan/Network

F. Select Plan/Network

#### **More Focused Results**

- **G.** Select **Accepting New Patients** or adjust distance from selected location
- H. Select the provider you wish to view





# **View Selected Provider** and Networks Accepted

